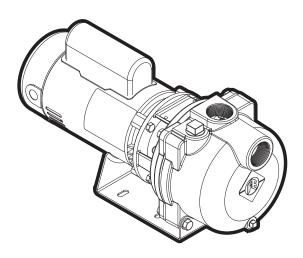
BOOK: SPC-005

DATE: Jan. 1, 2012

Self-Priming Turf Boss 1-2 hp



Specifications:

Capacities: to 70 gpm Heads: to 130 feet

Working Pressure: 75 psi max Temperature: 120 °F max

Rotation: clockwise viewed from motor end

Pipe Connections: NPT

HP	Discharge	Suction	
1	1-1/2"	1-1/2"	
1-1/2	1-1/2"	1-1/2"	
2	1-1/2"	1-1/2"	

Features:

- Self-priming design, with the ability to lift water from a depth of 25'.
- Easily serviced through a back pull-out design, which leaves the plumbing and both the pump's base and case undisturbed in their original location.
- Rugged pump case constructed with heavy-duty cast iron ensures optimum durability, quiet operation, and long life.
- Hydraulic components molded with Noryl[®]* thermoplastic, when coupled with the floating stainless steel impeller eyeseal, ensures dependable and efficient operation.
- Industry proven indoor and outdoor 56-J motors from A.O. Smith .
- 1 and 1.5 hp motors are dual voltage, set to run with either 115 or 230 V incoming power (2 hp is 230 V only).
- Mechanical shaft seal allows positive protection against leaking.
- Built-in drain plug for easy winterizing and servicing.
- Shut-off pressures up to 130 feet, and flow rates to 70 gpm.
- Handles water temperatures up to 120 °F.
- Integral 1" NPT priming plug.
- 1.5" NPT suction, 1.5" NPT discharge.

Applications:

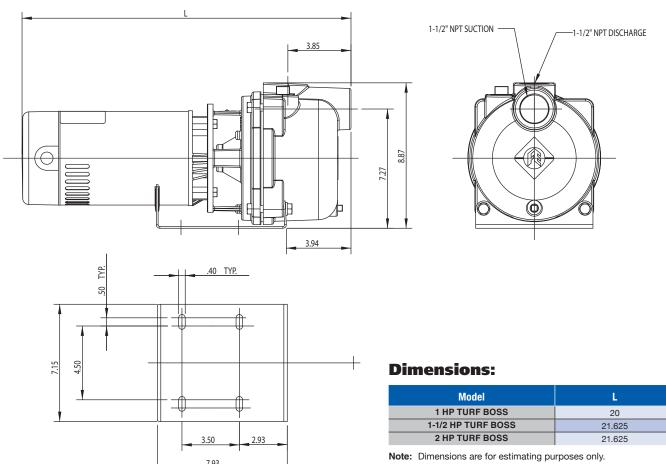
- Irrigation
- Construction
- Commercial
- Municipal
- Light Industrial
- Residential
- Water Transfer





Self-Priming Turf Boss 1-2 hp

Dimensional Drawings:



All dimensions in inches.

Ordering Information:

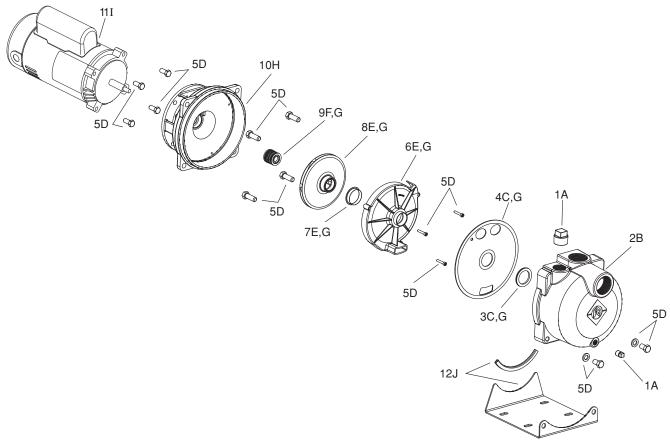
Madal	UD	Custion/Discharge	Voltage	Pump Unit	
Model	HP	Suction/Discharge	Voltage	Order No.	Wt.
FTB1CI	1	1-1/2" x 1-1/2"	115/230	92980010	50
FTB15CI	1.5	1-1/2" x 1-1/2"	115/230	92980015	57
FTB2CI	2	1-1/2" x 1-1/2"	230	92980020	58

Pump End Kits

Model	UD	Suction/Discharge	Pump Unit		
Model	HP		Order No.	Wt.	
TB1CI-PE	1	1-1/2" x 1-1/2"	92940010	28	
TB15CI-PE	1.5	1-1/2" x 1-1/2"	92940015	28	
TB2CI-PE	2	1-1/2" x 1-1/2"	92940020	28	

Notes: All dimensions in inches. All weight in pounds.

Self-Priming Turf Boss 1-2 hp



Materials and Parts:

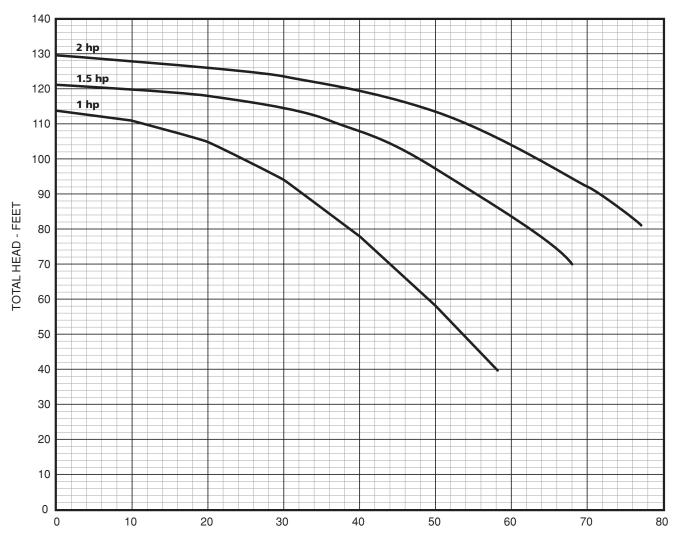
File	Description	Kit Grouping	Repair Part Order Codes by Model Number		Materials of Comptention	
Fig.	Description	Identifier*	TB1Cl	TB15CI	TB2CI	Materials of Construction
1	Plug Kits	A	305390901		CAD Plated	
2	Pump Case	В	305391901		ASTM A48 Cast Iron	
3	Grommet	С	305392901		BUNA-N	
3	Grommet	G	305396901	305396902	305396903	BUNA-N
4	Diaphragm	С	305392901		Neoprene	
-+	Diaphragm	G	305396901	305396902	305396903	Neoprene
5	Fastener Kit*	D	305393901		CAD Plated	
6	Diffuser	Е	305394901	305394902	305394903	Noryl [®]
	Diffuser	G	305396901	305396902	305396903	Noryl [®]
7	Wear Ring	Е	305394901	305394902	305394903	Stainless Steel
•	Wear Ring	G	305396901	305396902	305396903	Stainless Steel
8	Impeller	Е	305394901	305394902	305394903	Noryl [®]
0	Impeller	G	305396901	305396902	305396903	Noryl [®]
9	Mechanical Seal	F	305395901		Carbon/Ceramic/Stainless Steel	
9	Mechanical Seal	G	305396901	305396902	305396903	Carbon/Ceramic/Stainless Steel
10	Motor Bracket	Н	305397901		ASTM A48 Cast Iron	
11	Motor	I	305398901	305398902	305398903	-
12	Base Assembly	J		305399901		C.R.S.

Self-Priming Turf Boss 1-2 hp

Performance Curve:

3600 rpm

Nominal



FLOWRATE U.S. GALLONS PER MINUTE